

PROMOTING INDEPENDENCE FOR DAILY LIVING


WWW.SMITCARE.CO.UK



Welcome to the SmitCare Trade Catalogue

incorporating





In the following pages you will find a range of products designed to assist people in their daily lives and to offer solutions for carers and professional advisors.

If you are unsure of the suitability of equipment, please contact us for advice.

CONTENTS

Bedroom	2-5
Furniture Raisers	6-10
Bathroom & Toileting	11-16
Mobility	17-19
Grab Rails	20
Moving & Handling	21-25



Bedroom

DreamMaster Light with Optional Knee-Break and Side Rails



254 KG 40 STONE

WEIGHT LIMIT

The award winning DreamMaster raises the standard for mattress elevators and allows greater independence for people in their own home.



The unique features of the DreamMaster are retained:

- Fits single and double beds up to 150cm (5') wide
- Can be fitted to a wide range of domestic beds, including divan and slatted bed bases
- Optional side rails raise with the backrest
- Optional Knee-Break to prevent user moving down the bed
- Market leading elevation range, from 5° to 85°, to allow it to be almost flat.
- Virtually silent in use
- Maximum weight rating of 40 stone (254kg)

Code	Description	Price Each
DM300	DreamMaster Light	£



Bedroom

DreamMaster Light Knee-Break

The movement of the Knee-Break is controlled independently from the DreamMaster using the four-button hand control supplied.

The Knee-Break has a maximum vertical height of 20cm. This product can only be used in conjunction with the DM300 Mattress Elevator.

Code Description DM400 DreamMaster Knee-Break

DreamMaster Light Side Rails



The Left and Right Side Rails can be fitted to the DreamMaster Light Mattress Elevator and raise with the backrest to provide a firm support for repositioning and sit to stand transfers. The side is identified from the user's position lying on the bed.

Code	Description	Price Each
DM300/L	DreamMaster Light Left Rail	£
DM300/R	DreamMaster Light Right Rail	

DreamMaster Light Mattress Support Bars

0 0



DreamMaster Light spares

Code	Description F	Price Each
DM300/HC2	Hand Control for DM300	£
DM300/TB	Transformer for DM300	
DM300/ACT	Actuator for DM300	
DM300/HC4	Four Button Hand Control for DM400	
DM400/ACT	Actuator for DM400	
DM300/BS	2.5m brown straps (pack of ten)	
DM300/CS	3.5m cream straps (pack of ten)	
DM300/CTS	Cream Tail Straps (pack of ten pairs)	
DM300/BKT	Pair of Strap Brackets with straps attached	d £
DM300/STRAP	Complete set of straps & brackets for DM3	300 £



MA

Bedroom

SmitCare Backrest

Secure and comfortable backrest which can be adjusted from a low lying angle to an upright sitting position. Ideal for Health and Social Services.

The back rest can be set at 30, 40, 50, 60 or 70 degrees.



SmitCare Bed Bar



A practical supporting grab bar to benefit the frail and unstable. The bar height is adjustable for the comfort and stability of the user.

The large wooden base slides between the bed base and mattress. The inverted T' safety bar thing straps which locate around the bed base securing the Bed Bar to the bed.

The Bed Bar can be set at either 36cm or 45cm or 45



Bedroom

Medeci Pillow Lifter Light

The Medeci Pillow Lifter Light helps the user to sit up in bed. It is quiet, comfortable and stable in any position on the up/down cycle.



The mattress pad has a vapour permeable, four-way stretch waterproof cover, which secures to the frame and a fitted polycotton sheet with a sewn-in pillow pocket.

The aluminium frame, mattress and covers weigh 13kg. The strap may be used to attach the PillowLifter Light to the mattress/ bed base if additional security is required. The strap is long enough to secure the PillowLifter to a 150cm bed. An additional strap can be used to fit to larger beds.

Backrest size: 750mm wide, 720mm tall Apron size: 750mm wide, 280mm long Angle of operation: 5º to 65º

Spares are available on request.



Code	Description	Price Each
MPL100	Medeci PillowLifter Light	£

Medeci Pillow Lifter Light spares

Code	Description	Price Each
MPL100/FS	Fitted Sheet	£
MPL100/WC	Waterproof Cover	£
MPL100/ST	Spare Strap	£
MPL100/HC	Hand Control	£
MPL100/TB	Transformer Box	£
MPL100/ACT	Actuator	£



Medeci Furniture Raisers

- Suitable for a wide range of castors and legs
- Adaptors included
- Integral "twist" height adjustment over 3" range
- Reference guide on inner barrel to ensure easy height adjustment
- Base flanges designed to allow furniture to be moved back into position after fitting of raisers







Medeci Link Arms

The MLA1/U Universal Link Arm assembly for use with the Medeci Furniture Raisers and Clip & Stack Raisers.






f



Medeci Clip & Stack





Raises beds, chairs and settees

The Langham Multi-Purpose Raisers are the modern descendants of the original Langham range, designed to fit chairs, settees and beds. Used as a modular system building from four separate elements, the Langham Multi-Purpose Raisers replace eleven original dedicated Langham products.



Code	Description	Price Each
LPMPR1	Set of 2 Linked Supports	£
LPMPR2	6 x 20" Spreader Bars	£
LPMPR3	12 x Clip-on Height Adjusters	£
LPMPR4	6 x 42" Spreader Bars	£



Code	Description	Price Each
CFR2	Clip & Stack Raisers (set of 4)	£
CFR2/TS	Spare Top Disc (set of 4)	£








Elephant Feet

Gordon Ellis Leg Raising Cones. Grey in colour to compliment most furnishings and made from strong recyclable polypropylene. Centres chair, table, bed or settee legs in a safe position, though with this system we recommend beds should be against at least two walls.

Two heights offered: 90mm and 140mm (31/2" and 51/2"). Sold in sets of 4




Langham Chair Raiser



SmitCare: 01276 677888 Email: sales@smitcare.co.uk



Langham Bed Raiser



Langham Grip-On Raisers

Simple to fit individual chair and table leg raisers. They can be used time and time again and once fitted hold firmly to the leg until deliberately removed. When fitted correctly they will cause no damage to the furniture. Height is adjusted simply by adding or removing sections of the raiser to achieve a 35, 60 or 85mm raise. This range is tested safe to 318kgs (50 stones).





Myco Ultra Swivel Bather®



Dimensions:

Seat width: 445mm (17¹/2") Backrest height: 355mm (14") Seat depth: 405mm (16") Width between arms: 535mm (21") Seat height above side of bath: 55mm (2.2") Distance between arms of base frame (measured at outside edge of bath): 535mm (21") Max user weight rating:160kg (25st)

160 KG

The Myco Swivel Bather[®] range has been enhanced by the development of two products. The new Ultra Swivel Bather is a result of the popularity of the existing adjustable models. The Ultra Swivel Bather is width adjustable between 26" and 30", has a weight rating of 160kg (25 stone) but differs from the existing models because the frame sections are made from aluminium for increased ease of recycling and durability. The seat has also been restyled for comfort while retaining drainage holes and complying with regulations.

The Ultra Swivel Bather has two parts; a base frame that rests on the bath and a seat unit that rotates on the base. The two parts separate easily for handling and storage. The total weight of the product is 5kg.

The Ultra Swivel Bather is supplied with the locking lever located on the right hand side of the seat unit and locks in both the transfer and bathing positions. The locking lever can easily be changed to the left side by removing a bolt, changing the lever position and replacing the bolt.

The Swivel Bather® fits on any standard bath, no fixtures or fittings are required and the unit is easily removed when not required.

ode Description USB Myco Ultra Swivel Bathe Price Each £

SmitCare Ultra Bath Step

The Ultra Bath Step is comprised of four 25mm (1") sections that push together to form a step up to 100mm (4") high. Further sections can be added up to a maximum of 200mm (8"). There are indents on each section to make it easier to separate the sections.

The upper surface of the sections is textured to provide a firm footing and the bottom section has rubber feet for slip-resistance.

Dimensions: 350 x 450mm (14 x 18")







Myco Adjustable Bathboard



Myco has developed this high quality, elegantly simple adjustable bathboard, for use on baths from 660 to 760mm (26" to 30") wide.

Simply adjust the length of the board to suit the width of the bath, insert the handle to secure, and then adjust the two brackets to fit the internal walls of the bath.

The bathboard is strong, comfortable and is suitable to fit to most domestic baths

The bathboard is 300mm wide.

Note: The handle is included with each board








Yateley Shower Stool

The Yateley Shower Stool is designed for use in a shower cubicle. The stool features drainage holes in the seat, height adjustable legs and slip-resistant rubber ferrules. The seat is removable for cleaning.

Dimensions:

Seat size: 37x28cm Width between arms: 47cm (18¹/2[°]) Height adjustment: 50-64cm (19-25[°]) Max footprint 58 x 42cm (23[°] x 16¹/2[°]).





Medeci Ultra Bathseat

The Medeci Bathseat has always been popular and successful because of the width adjustable seating area. Although the suckers give a secure fitting to the bath, the ability to expand the seat to fit the internal width of the bath provides the user with an enhanced sense of security and stability.

Previously, to adjust the width of the seat, two adjusters had to be rotated simultaneously. The revised product has been simplified and has just one adjuster, making fitting easier and quicker.

The Medeci Ultra Bathseat is available in three heights to meet the most popular demands. The Bathseat is supplied part assembled to allow a reduction in packaging materials and storage space, and simply requires the legs to be inserted before use.



Adjustable width: 480 - 640mm (19" to 25") Seat depth:

220mm (8¹/2")





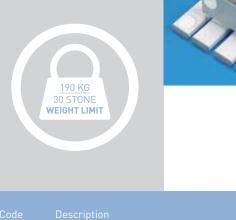
Aquarian Bathboard & Handle

The Aquarian Bathboard is made from strong extruded plastic tube and strengthened with internal plywood slats. This comfortable easy to clean bathboard is a most popular choice. Deep, easy to fit cleats.

Dimensions:

Width: 230mm (9")

Available in three Lengths: 660mm (26"), 685mm (27"), 710mm (28").



Code	Description	Price Each
ASB6226	Slatted Bathboard 660mm (26")	
ASB6227	Slatted Bathboard 685mm (27")	
ASB6228	Slatted Bathboard 710mm (28")	

Aquarian Showerboard

Produced in the same strong hygienic materials as the Aquarian Bathboard, the Aquarian Showerboard fits comfortably into most baths. It is easy to clean and gives an ideal seating platform for those requiring a larger seat area.

Dimensions:

Width: 350mm (14") Available in three lengths: 660mm (26"), 685mm (27"), 710mm (28"









Ashby Quick-Fit Contract Raised Toilet Seat





Code	Description	Price Each
AQFC2	50mm (2")	£
AQFC4		
AQFC6		

Ashby Contract Raised Toilet Seat

190 KG 30 STONE WEIGHT LIMIT	

This extremely popular market leader is now produced in Irgasan[®] impregnated Anti-Bacterial polyethylene and the Easy-Screw clip covers are moulded on to prevent them being lost when the seat is removed. The Ashby Contract is specifically aimed at the Hospital / Social Services market and offered in an opaque pearl finish.

Super Ashby Contract: Easy Screw Fix

	Description	Price Each
ATSC2E	50mm (2")	
ATSC4E	100mm (4")	
ATSC6E	150mm (6")	

Super Ashby Contract: Push on Fix (not illustrated)

	Description	Price Each
ATSC2N	50mm (2")	
ATSC4N	100mm (4")	
ATSC6N	150mm (6")	



Apex Mobile Commode

The Apex Mobile Commode is a strong, reliable product for use as a static commode, or to transfer somebody to the bathroom for over-toilet use. The armrests are removable to allow sideways transfer, the footrests are conventional swing-away & liftoff, the teardrop shaped aperture allows better access and the large round potty has a secure lid.

Dimensions:

Seat height: 500mm (19.5") Seat size: 435mm wide x 460mm deep (17" x 18") Footprint: 460mm x 510mm (18"x20") Aperture: 200mm diameter, opening to 280mm front to back. Four brake castors, diameter 130mm (5")








Mobility

Metal Half Step



Derby Half Step



Description


Code

190 KG 30 STONE WEIGHT LIMIT Price Each SE66091 Derby Half Step 740 x 440mm (29" x 17")

Smitcare Threshold Ramps

The treads are slotted to facilitate drainage and stop the







Mobility

Smitcare Folding Ramps

SmitCare Folding Ramps are manufactured in anodised aluminium and trimmed at the edges with a coarse finish strip to the side up stands preventing the risk of slippage. The treads are slotted to facilitate drainage and stop the build up of ice. Supplied with handle and lock.

Easily transportable in the back of a car. Folding ramps are available in the sizes opposite.

Ramp width 29" (740mm) when open





Dimensio	ns: Size 3ft(915mm) 4ft(1220mm 5ft(1525mm	n) 12.2kgs / 27lbs	
FWR3 FWR4	Description 3ft Folding Ramp 4ft Folding Ramp 5ft Folding Ramp		Price Each £ £ £

Ramp Wedge

	100 KG 16 STONE WEIGHT LIMIT
	Code Description Price each
Destable forestending remeries for use at low deep thresholds	LLR12/10 1" (25mm) Ramp Wedge 30" £
Portable freestanding ramp for use at low door thresholds.	LLR12/20 2" (51mm) Ramp Wedge 30" £
	LLR12/30 3" (76mm) Ramp Wedge 30" £



Mobility

Tri-Wheel Partner

This foldable, lightweight walker can be supplied with a hook on basket or bag. Height adjustable handles and locking handbrakes. Large microcellular tyres which do not need to be pumped up. Folds flat to fit into any car boot.

Height adjustment of handle 825mm - 914mm (32¹/2¨-36¨). Weight 6.4kgs (14lbs).







Code	Description	Price Each
SAC4	Tri-Wheel Partner	£
SAC2/BAS	Basket for SAC2	£
SAC6	Tri-Wheel Partner with Bag	£

Lightweight Rollator

The lightweight rollator benefits from an aluminium frame and 8"(20cm) castors, ergonomic handles, lock-on lever brakes, padded removable back rest, padded seat, and an under seat wallet and bag.



Dimensions:

Height adjustable handles: 32¹/2" - 37" (82.5cm - 94cm). Overall width: 24" (61cm). Width between arms: 20¹/2" (52cm). Seat height: 21" (52.5cm). Weight: 7kgs (15.4lbs).



Buckingham Caddy

The Buckingham Caddy was designed as an aid to safely carry a dinner plate, or cup using the supplied attachment. There is an ample storage area underneath for personal items. Fits most types of rigid frame.

Code Description BWFC1/U Walking Frame Caddy Price Each







Grab Rails & Supports

Aquarian Fluted Grab Rails with Shroud

A very strong and comfortable fluted / ribbed handrail with a 33mm (1¹/4") diameter handle grip. The 70mm (2³/4") rose is countersunk with three 6mm holes. This is covered after fitting by a secure press-down screw cover, referred to as a shroud. Available in three lengths. Supplied in boxes of 25 rails per size. Not recommended for exterior use.





Flat End Grab Rails

Coated steel grab rails with flat ends with two screw holes to secure to the wall.

There is often some discrepancy in the description of these rails, we quote the overall length of the rails, including the flat end sections. For example, the MGR1A – 18" Metal Grab Rail is the overall length of the rail. The approximate grab length is about 12" for this rail.

		Price Each
MGR1/A	Metal Grab Rail 460mm (18")	
MGR2/A	Metal Grab Rail 610mm (24")	
MGR3/A	Metal Grab Rail 700mm (28")	





Locomotor Ultra Slide Sheets

The ULTRA range of slide sheets is available in seven sizes and allows three basic patient handling tasks without the need to lift and without the risk of sheering the patient's skin. The multidirectional glide and ultra low friction of the sheets makes sliding transfers extremely easy to perform. Can be used with sliding boards to ease a sliding transfer from chair to wheelchair etc or to aid lateral transfer from bed to trolley using a bridging board.

All Sliding Sheets can be autoclaved or washed above 160°F.

Benefits:

- Turning a patient: for X-Ray, surgical procedures, recovery, pressure care, change of dressing or cleaning.
- Sitting a patient up on a bed: for feeding, relief of chest pain etc..
- Moving a patient on or off a bed, trolley or examination couch

Code	Description	Price Each
LOCO-001X	Standard 122cm x 71cm	£
LOCO-002X	Long 145cm x 71cm	£
LOCO-003X	Wide 122cm x 100cm	£
LOCO-012	Compact 72cm x 70cm	£
LOCO-013	Maxi 195cm x 70cm	£
LOCO-067	Maxi Plus 195cm x 140cm	£
LOCO-076	Mini 60cm x 41cm	£

Locomotor Quilted Uni-Slide

Available in two sizes, the Uni Slide prevents patients from sliding down in a chair or bed. The tubular Uni Slide allows an assisted slide back in to the chair or back up the bed, and then locks to prevent the patient sliding forward.

Code	Description	Price Each
LOCO-190	(45cm x 40cm) Quilted Uni Slide Chair	£
LOCO-191	(80cm x 70cm) Quilted Uni Slide Bed	£

Locomotor Quilted Flat Uni Slides

Developed as an alternative to the tubular Uni Slides, the quilted Flat Uni Slide is available in two sizes and incorporates a series of handholds which allow a positive grip when assisting the patient.

Code	Description	Price Each
LOCO-192	(90cm x 40cm) Quilted Flat Uni Slide Chair	£
LOCO-193	(160cm x 70cm) Quilted Flat Uni Slide Bed	£







All Select Healthcare Moving & Handling products are available from SmitCare



Rotastand

The Rota Stand has been developed to allow an assisted transfer from one seated position to another. The frame shin pad and turn-table combine to give optimum safety to both carer and patient during the transfer. The central wheels are a unique innovation as they allow the Rota Stand to be rolled up to the user even if their feet are already in position.

Features: Height adjustable, foot pedal to secure turn-table, central wheels for easy positioning and adjustable shin-pad for correct stand position.





Rotastand Compact



The new Rotastand Compact is a lightweight, folding version of the Rotastand range. Weighing just 10kg and with a handle that folds flat, it is much easier to transport and store.

As with previous models, the shin pad and handle are height adjustable to suit the user, the wheels are now covered and the stabilizing bar is retained to allow a one person transfer.





Locomotor Handling Belts & Slings



Boomerang Transfer Boards

Top quality plywood transfer boards, safe to 190 kilos (30 stones) when used correctly. Feathered at each end and trimmed with a non-slip rubber strip. Boards have a low friction surface. Economicaly priced, packed in boxes of 10.

Dimensions:

Length overall 740mm (29"), Width 260mm (10").





Straight Transfer Boards

The Transfer Boards are straight boards, manufactured from togethered edges for ease of use.

The Longer 76cm board also features cut out hand-holds.

Image: Straight board also features cut out hand-holds.

<t

Locomotor Duo Transfer Slide

<complex-block>



Turntables


Available in two sizes (with a plastic or fabric surface), the turntable allows clients to be pivoted safely without the need to move their feet. The turntable rotates smoothly and safely with minimal effort, which reduces the risk of loss of balance and injury.


Code	Description	Price Each
LOCO-034	Fabric turntable - 30cm	£
LOCO-035	Fabric turntable - 38cm	£
LOCO-038	Plastic Turntable - 30cm	£
LOCO-039	Plastic Turntable - 38cm	£

Rota Cushions

A soft, padded, flexible turning disc for use on car seats, chairs and beds. The Rota Cushion allows a smooth swivel transfer without painful jarring or twisting. The central swivel joint attaches to the sliding discs with velcro, so that they can be removed for washing. Available in two sizes.

Code	Description	Price Each
LOCO-068	Rota Cushion - 38cm	£
LOCO-078	Rota Cushion - 45cm	£





SUPA Slide Sheets

The SUPA Slide sheets have been developed to help with the increasing necessity for infection control. The SUPA Slide has the same performance as the Ultra Slide sheets and permits multiple use with one patient but can be disposed of when it becomes soiled. The sheets are supplied in a dispenser box for easy removal and can either be used in pairs with one on top of the other, or folded in half to form a tube. Two sizes are available.

Code	Description	Price Each
LOCO-200	Box of 100 SUPA Slide - 200x75cm	£
LOCO-201	Box of 100 SUPA Slide Wide - 200x100cr	n £



Terms and Conditions of Trading

Minimum Order Value: £10 (nett goods value)

Pricing and Specifications:

All Goods in this catalogue are subject to being unsold and alteration in price or specification without prior notice. Prices in this catalogue refer to single units. In some instances the units are only supplied at this price in pre-packaged dispatch quantities.

Value Added Tax is not included in the price list and will be charged at the appropriate rate on invoice (goods plus carriage and handling). Certain items are allowable for zero VAT rating. Charities may benefit from this provided the relevant VAT Zero Rate Certificate is completed and the goods are allowable for zero rating by H.M. Customs and Excise. Certificates are available from SmitCare on request.

Measurements and Weights:

Where stated are approximate and are not meant to be exact.

Copyrights where applicable are shown.

Carriage & handling: Orders of £150 or over (nett value) carriage paid U.K. mainland only except postcodes listed in Appendix 1 below, where carriage charges attract 100% surcharge. Orders to U.K. mainland with a goods value below £150 will be subject to an £8.50 charge (Appendix 1 surcharge applies) to cover administration, packing and carriage. All deliveries to Northern Ireland will be subject to an £8 consignment charge; orders of £150 or over will be carriage paid, with orders under £150 charged at cost, with a minimum of £8.50. It is an H.M Customs requirement that VAT is charged on Carriage & Handling. All other countries and off-shore islands, including Channel Islands and Isle of Man, ex-warehouse at cost.

Forwarding: By a National Carrier or by Post at our discretion. Next day service available at £14.50 for 1st carton plus £4.50 per carton thereafter U.K.

Mainland only (see Appendix 1 opposite). N.B. This charge is applicable irrespective of order value and should be arranged by 12 noon on day of despatch. Goods are normally despatched within 5 working days from receipt of order and delivered within the next 5 days.

Payment: Approved credit accounts 30 days from date of invoice.

Appendix 1: Postcodes where 100% surcharge applies: HS1-9, IM, IV1-49, IV51-56, KA27-28, KW1-3, KW5-17, PA20-49, PA60-78, PH17-26, PH30-44, TR21-25, ZE1. Carriage paid if oder value over £300.

Receipt of Goods:

All packages must be checked on arrival for damage and appropriately signed for. Should there be cause to raise a claim our offices must be notified within 24 working hours of the delivery. Carriers will not consider claims outside these parameters. Should examination not be possible on receipt, goods should be signed for unexamined or refused.

All Claims must be notified by telephone and confirmed in writing within 3 days. This is vitally important as any claim is made on the purchasers' behalf.

Booked Deliveries If customers require deliveries booked-in there will be a charge levied in addition to applicable carriage charges at carriers cost.

Damage: Any parcels must be signed for as above. If you are unable to check the contents on delivery the consignment must be signed for as 'unexamined' and any damage notified within 24 hours.

Discrepancy: Shortages on delivery must be notified within 3 days of delivery.

Loss: Non-delivery of goods must be notified within 10 days of Invoice /Advice Note date.

Returns: Please telephone our Customer Services department if you wish to return goods. We reserve the right to charge a handling fee of 10% on goods ordered in error. Goods will only be eligible for credit if they are in boxed, resaleable condition. Return carriage costs of incorrectly ordered goods is at the expense of the customer.

SmitCare is an Equal Opportunities employer.

Hours of Business: Monday to Friday 9am - 5pm





Products to Assist Quality Care in our Community

SmitCare Ltd, 14 Camberley Business Centre,Camberley, Surrey, GU15 3DP Telephone: 01276 677888 email: sales@smitcare.co.uk

WWW.SMITCARE.CO.UK